# Residential Product Catalog





## Residential



# Innovation Has A Name

The story is all in the details. Every water heater that carries the A. O. Smith name has a reputation to live up to, one that we've earned through decades of innovations. As an industry leader, we constantly look for new materials and develop new technologies that can improve energy efficiency. Even if it's as basic as a valve, we want to make sure every component passes the "best test." So, when you choose an A. O. Smith residential water heater, whether it's gas, electric or hybrid you can be confident that you are getting the best—for today and for years to come.

All A. O. Smith residential water heaters meet the Federal Energy Efficiency Standards effective January 20, 2004, according to the National Appliance Energy Conservation Act (NAECA) of 1992 and meet the thermal efficiency and standby loss requirements of the U. S. Department of Energy and current edition of ASHRAE/IESNA 90.1. They also comply with the current edition of ICC Codes and the HUD Standards. Gas models meet American National Standards Institute Standards (ANSI Z21.10.1 - CSA 4.1) governing storage-type water heaters. Electric models are UL listed according to safety specifications outlined in Underwriters Laboratories, Inc. Standards for Safety (UL 174).



#### CSA® - Low Lead Content

This mark shown on a plumbing product signifies certification to California's legislative AB 1953 and Vermont's legislation Act 193 that limits the lead content in plumbing fixtures that come in contact with drinking water to a maximum of 0.25% lead.



#### CoreGard™ – Advanced Anode Rod Protection... An Industry Standard!

The anode rod is a highly effective corrosion fighting system which utilizes cathodic action to protect internal tank surfaces from corrosive elements. CoreGard adds a stainless steel core to magnesium or aluminum anodes for even longer life. Standard on Conservationist® and ProMax® models.



#### Blue Diamond® Glass Coating

Provides superior corrosion resistance compared to industry-standard glass lining.



## Self-Powered Electronic Gas Valve

Series 300 A. O. Smith gas water heaters are equipped with a self-powered electronic gas valve with intelligent control logic. The gas valve has an internal microprocessor that provides enhanced operating parameters and tighter differentials for precise sensing and faster heating response to optimize performance. The self-powered electronic gas valve uses a thermopile to generate the power needed to operate the electronic gas control without requiring an external power source. It also incorporates an LED Status Indicator that monitors system operation and service diagnostics.



## ENERGY STAR®

A. O. Smith offers a variety of models that are ENERGY STAR® qualified. Learn more at www.energystar.gov



#### DynaClean™ Automatic Sediment-Cleaning System

Automatic self-cleaning action greatly reduces sediment accumulation and maximizes hot water output. Conservationist® models are equipped with advanced DynaClean™ II, for maximum sediment-fighting power. ProMax® models feature the standard DynaClean design.





#### **Green Choice® Low NOx Burner**

Patented "Eco-Friendly" burner design reduces NOx emissions by up to 33% and complies with requirements for low NOx emissions.

Enhanced Ultra-low NOx burner complies with SCAQMD Rule 1121 and other Air Quality Management districts with requirements for NOx emissions of less than 10 ng/j.



#### **PEX Dip Tubes**

A. O. Smith's PEX cross-linked polymer dip tubes are long-lasting with superior resistance to destructive thermal oxidation. Standard on all gas and electric models.



#### **Heat Trap Nipples**

Help manage standby heat loss. Factory-installed on most models.



#### **T&P Relief Valve**

Every temperature and pressure relief valve is factory-supplied and matched to the heater to help ensure that every A. O. Smith residential water heater is installed properly.

#### Innovative A. O. Smith water heaters are FVIR compliant

A. O. Smith's 30, 40, and 50-gallon standard atmospheric gas and 40 and 50-gallon Power Vent, Direct Vent, Power Direct Vent and Mobile Home (atmospheric vent only) gas water heater models all meet "Flammable Vapor Ignition Resistant" (FVIR) requirements for the ANSI Z21.10.1-CSA 4.1 Standards associated with the accidental ignition of flammable vapors outside the water heater. A. O. Smith's FVIR compliant design provides an advanced level of protection and the industry's most contractor-friendly product.

# Residential Water Heater Selection Guide

To select the right A. O. Smith water heater for your home, you need to consider the size of your family and other factors that contribute to your First Hour Rating (FHR) Requirement. The charts below provides suggested A. O. Smith Residential Water Heater selection guidelines for several family sizes.

#### **TANK-TYPE MODELS**

- Determine whether your family is Low Demand or High Demand. You should consider your family to be High Demand if...
  - There are more than two full baths in the home.
  - There are (or will be) teenagers living in the home. It's a fact: teenagers use more hot water for showering and washing clothes.
  - You have an oversize whirlpool bath or other large tub. As a rule of thumb, the water heater tank capacity should be 100% of the bathtub capacity (example: 75-gallon tub / 75-gallon water heater).
- Locate your Family Size and determine the First Hour Rating Requirement for your family. If you decide your family is High Demand, consider moving up to the next First Hour Rating level.

 Consult the heater options on the following pages for an A. O. Smith residential water heater with a First Hour Rating that meets your requirements.

FAMILY SIZE	FIRST HOUR RATING REQUIREMENTS
2 People	45 – 55 Gallons
3 People	55 – 65 Gallons
4 People	65 – 75 Gallons
5 People	75 – 85 Gallons
6 People	85 – 100 Gallons
7 or More People	100 or More Gallons

#### **HEAT PUMP MODELS**

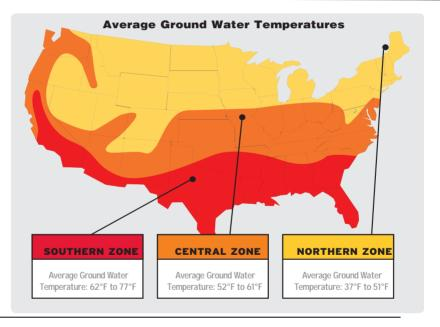
Electric Heat Pump Water Heaters operate at peak-efficiency when sized to allow slower reheating of water. For this reason, define water heating sizing based on "High Demand" criteria when determining First Hour Rating for an electric heat pump water heater.

#### **TANKLESS MODELS**

## **Ground water** temperature factor.

The temperature of incoming ground water (cold water inlet temperature) varies greatly throughout the U.S. and also fluctuates with the changing of the seasons. The temperature of water as it enters the water heater will determine the amount of "temperature rise" required to achieve the desired hot water outlet temperature (120°F is recommended).

The best way to measure your incoming ground water temperature is to use a thermometer to measure cold water temperature during the coldest season of the year. To simplify the process, use this map to determine whether your installation location is in the Southern Zone. Central Zone or Northern Zone.



#### Peak hot water demand.

The next step is to determine how much hot water will be required during the busiest usage period ("peak demand"). Consider all appliances and fixtures that use hot water, including lavatory faucets, kitchen faucets, washing machines, dishwashers, showers and bathtubs. Be sure to determine how many appliances and fixtures will be used at the same time ("peak demand").

#### **MATCH THE UNIT TO YOUR NEEDS**

Number of showers each A. O. Smith unit can handle, depending on ground water temperature

		uc	henn	iliy vi	ı gı u	ullu v	later	rember.	a tur c			
	Warmer C 70°F Inco Capacity -	ning Gro						Cooler Clin 40°F Incon		undwate	r Temper	ature
110	3 Showers	1	1					2 Showers	1			
310	3 Showers		1	1				2 Showers				
510	4 Showers							2 Showers	1	1		
520	4 Showers		1	1	1			3 Showers	1	1		
710	4 Showers			1	1			3 Showers	1	1	1	
910	6 Showers		1	1	1		1	4 Showers	1	1	1	1

Assuming the outcoming temperature is  $105\,^{\circ}\text{F}\,$  - Assuming a standard showerhead of 2.5 GPM



## **NEXT Hybrid® High Efficiency Gas**

NEXT Hybrid® is the new milestone in water heating — built for the way people ACTUALLY live and use hot water. The product combines the best features of tankless and conventional technologies to create a new category of water heating.

- Patented circulation system delivers 90% thermal efficiency, ensuring maximum heat transfer, saving money on operating costs compared to a standard 78% efficient conventional or 84% tankless gas water heater.
- 189-Gallon First Hour Delivery provides continuous hot water shower after shower when properly sized for your home.
- Multiple Lifestyle Modes Energy-Saver, Vacation and Boost modes allow for simple, one-touch customization based on specific hot water needs.
- User-friendly integrated Temperature Controller with LED numeric display allows for precise temperature settings
- Easy installation utilizes a 1/2 inch gas line found in most homes today and the same water and gas connections as conventional tank-type models.
- Power vent design
- Condensing design allows for PVC, CPVC or ABS pipe for venting (solid core only)

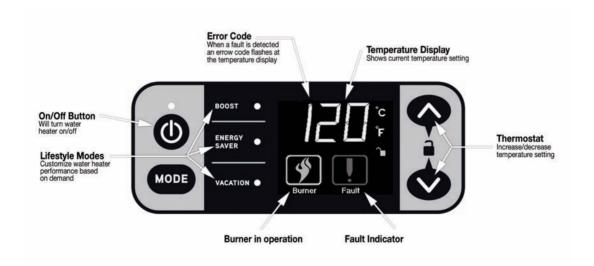
MODEL NUMBER	FIRST HOUR DELIVERY GALLONS	RECOVERY 90°F RISE	BTU INPUT PER HOUR	MANIFO	OLD PRESS	SURE		TRICAL TERISTICS	DIMEN	NSIONS IN II	NCHES	VENT CONNECTION
	GALLONS	GALLONS		GAS TYPE	IN WC	kPA	VOLTS/Hz	AMPERES	HEIGHT	WIDTH	DEPTH	
HYB-90N	189	121	100,000	NAT	4.2	1.05	120/60	2.5	47-3/8	23-3/4	32	2 or 3







\*Available in natural gas only



 $4.3~\text{GPM continuous flow, based on }65^{\circ}~\text{F inlet water temperature and }110^{\circ}~\text{F outlet water temperature}.$ 



#### **Vertex**<sup>™</sup> Power Vent

#### Family-Friendly Hot Water, Earth-Friendly Efficiency

Through an inspired blend of innovation, efficiency and years of industry expertise, A. O. Smith has created a state-of-the-art product that provides a long-lasting supply of hot water during those times when everyone in your home needs it most. Simply put, Vertex™ delivers.

- Fulfills homeowners' needs during peak demand periods
- 90% Thermal efficiency
- Fully submerged coil heat exchanger maximizes heat transfer
- Advanced electronic gas control
- Easy installation
- Versatile power vent design
- 127-gallon first hour delivery

- 92-gallon recovery @ 90°F rise
- Recirculating side taps for combination systems
- Two heavy-duty commercialgrade anodes for better protection against corrosion
- Intelli-Vent™ gas control for more precise water temperature control









- Models are eligible for Federal Tax Credit visit www.hotwater.com for more information
- Vents up to 128 feet using PVC, CPVC or ABS pipe. Canadian installations require ULC S636 approved PVC or CPVC pipe for venting.
- Advanced electronic diagnostics control
  - iCOMM™ compatible and can be monitored from remote locations. Call 1.888.WATER02 for more information.



- 164-gallon first hour delivery
- 129-gallon recovery @ 90°F rise
- Top-fired low-NOx burner complies with ultra-low NOx standards
- Available in Propane (LP) gas

	MODEL	FIRST HOUR	GALLON	BTU INPUT	RECOVERY	DIMENSIONS IN INCHES		
	NUMBER	DELIVERY GALLONS	CAPACITY	PER HOUR	90°F RISE GALLONS	HEIGHT	DIAMETER	
	GPHE-50*	127	50	76,000	92	70-5/8	22	
_	GDHE-50	164	50	100,000	129	66-3/4	22	





\*Available in natural gas only Inlet and outlet connections: 3/4" male Circulation loop connections: 3/4" female

Intelli-Vent™ is a registered trademark of Emerson Electric Company.



## Effex® High Efficiency

Exclusive and patented pressurized combustion chamber with an advanced air intake blower delivers superior efficiency. Much like a turbo charger, the blower distributes an optimum air-to-gas mixture pushing exhaust gases through the highly restricted flue baffle. The end result is the most efficient atmospheric gas product on the market with a .70 Energy Factor (EF).

- .70 Energy Factor
- Powered Anode
- LCD User Interface
- Electronic Ignition

- FVIR Compliant Design
- Advanced Technology
- Models are ENERGY STAR® qualified

MODEL NUMBER	SERIES	FIRST HOUR DELIVERY	GALLON CAPACITY	ENERGY FACTOR	BTU INPUT PER HOUR	RECOVERY AT 90°F	FOAM THICKNESS			DRAFT HOOD	
	SENIES	GALLONS				RISE	(INCHES)	HEIGHT TO TOP OF DRAFT HOOD	DIAMETER	OUTLET	
GAHH-40	102	70	40	.70	40,000	43	2	61-3/4	20	3 or 4	
GAHH-50	100	81	50	.70	40,000	43	2	60-5/8	22	3 or 4	







Models certified from sea level to 10,100 ft. elevations. ENERGY STAR® Qualified



## **High Efficiency**

Exclusive and patented pressurized combustion chamber with an advanced air intake blower delivers superior efficiency. Much like a turbo charger, the blower distributes an optimum air-to-gas mixture pushing exhaust gases through the highly restricted flue baffle. The end result is the most efficient atmospheric gas product on the market with a .70 Energy Factor (EF).

- Automatic Flue Damper
- ENERGY STAR® Qualified
- Electronic Gas Control
- Diagnostics
- Electronic Ignition
- DynaClean™ Diffuser Dip Tube
- Green Choice® Gas Burner
- Coregard<sup>™</sup> Anode Rod
- Durable, Brass Tamper-Resistant Drain Valve
- Blue Diamond® Glass Coating

MODEL NUMBER	CEDIEC	FIRST HOUR DELIVERY	GALLON CAPACITY	ENERGY FACTOR	BTU INPUT PER HOUR	RECOVERY AT 90°F	FOAM THICKNESS	DIMENSIONS IN	INCHES	DRAFT HOOD
	SERIES	GALLONS				RISE	(INCHES)	HEIGHT TO TOP OF DRAFT HOOD	DIAMETER	OUTLET
TALL MOD	DELS									
GCF-40	100	67	40	.67	40,000	42	2	64-1/4	20	3 or 4
GCF-50	100	81	50	.67	40,000	42	2	63-1/2	22	3 or 4
SHORT M	ODELS									
GCFL-40	100	67	40	.67	40,000	42	2	54	22	3 or 4







Models certified from sea level to 10,100 ft. elevations.  $\hbox{ENERGY STAR}^{\circ} \ \hbox{Qualified}$ 



Series 300/301

# **Standard Vent**

#### Conservationist®

- Highest energy factors 2 Inch "Environmentally-Friendly" non-CFC foam insulation reduces standby heat loss, includes external traps
- Intelligent control logic
- DynaClean™ II automatic sedimentcleaning system – creates turbulence in tank for maximum protection against lime and sediment buildup
- Blue Diamond® Glass Coating Provides superior corrosion resistance compared to industry-standard glass lining
- "Flammable Vapor Ignition Resistant" (FVIR) Compliant Design
- Advanced PEX cross-linked polymer dip tube lasts longer than standard polymer dip tubes

- Self-Powered electronic gas valve
- Diagnostics
- Heat trap nipples reduce heat loss through outlet and inlet water connections (3/4" male)
- Our best CoreGard™ magnesium anode rod with stainless steel core provides added protection against tank corrosion
- Piezo ignitor for easy, "no-match" pilot ignition
- "Eco-Friendly" Green Choice® gas burner reduces NOx emissions by 33% compared to standard burners
- CSA Certified and ASME Rated T&P relief valve
- Durable, Tamper-resistant brass drain valve

MODEL NUMBER	SERIES	FIRST HOUR DELIVERY	GALLON CAPACITY	ENERGY FACTOR	BTU INPUT PER HOUR	RECOVERY 90°F RISE	DIMENSIONS IN	INCHES	DRAFT HOOD	
	SENIES	GALLONS			NATURAL	GALLONS	HEIGHT TO TOP OF DRAFT HOOD	DIAMETER	OUTLET	
TALL MOD	ELS									
XGV-40	300	70	40	.63	40,000	41	61-3/4	20	3 or 4	
XGV-50	300	88	50	.62	40,000	41	61	22	3 or 4	









### **ProMax® Ultra-Low NOx**

- Enhanced Ultra-low NOx burner complies with SCAQMD Rule 1121 and other Air Quality Management Districts with similar requirements for NOx emissions of less than 10ng/j.
- Intelligent control logic
- Self-Powered electronic gas valve
- FVIR Compliant Design with flame arrestor that provides smooth ignition and safely combusts flammable vapors inside the sealed chamber
- Diagnostics
- DynaClean<sup>™</sup> diffuser dip tube helps reduce lime and sediment buildup and PermaGlas<sup>®</sup> glass coating protects tank from corrosion
- Exclusive CoreGard™ anode rod, made of aluminum with stainless steel core, protects against corrosion
- Enhanced Green Choice® gas burner made of inconel alloy and stainless steel for long life and safety

MODEL NUMBER	FIRST HOUR DELIVERY	GALLON CAPACITY	ENERGY FACTOR	BTU INPUT PER HOUR	RECOVERY 90°F RISE	DIMENSIONS IN	INCHES	DRAFT HOOD
	GALLONS			NATURAL	GALLONS	HEIGHT TO TOP OF DRAFT HOOD	DIAMETER	OUTLET
TALL MODE	LS							
GCNH-30	50	30	.61	30,000	31	59-7/8	16	3 or 4
GCNH-40	65	40	.59	40,000	41	62-1/8	18	3 or 4
GCNH-50	75	50	.58	40,000	41	60-7/8	20	3 or 4
GNR-40	70	40	.62	40,000	41	61-7/8	20	3 or 4
GNR-50	75	50	.62	40,000	41	60-7/8	22	3 or 4









### **ProMax® Plus High Recovery**

- Highest recoveries and first hour ratings capacity/input combinations up to 98 gallons/75,100 BTU produce recoveries up to 81 gallons per hour, with deliverable hot water up to 150 gallons in the first hour
- "Flammable Vapor Ignition Resistant" (FVIR) Compliant Design
- DynaClean™ diffuser dip tube reduces lime and sediment buildup
- Advanced PEX cross-linked polymer dip tube lasts longer than standard polymer dip tubes
- "Eco-Friendly" Green Choice® gas burner reduces NOx emissions by 33% compared to standard burners

- Piezo ignitor on FVIR-compliant models for easy, "no-match" pilot ignition
- CoreGard™ aluminum anode rod with stainless steel core provides added protection against tank corrosion
- CSA Certified and ASME Rated T&P relief valve
- Tamper-resistant brass drain valve
- 6-year warranty on tank and parts
- 8-year extended warranty available on 30, 40 and 50-gallon models

## **ProMax® Plus High Efficiency**

- High efficiency models meet the Federal Energy Efficiency and Standby loss requirements of the U.S. Department of Energy and current edition of ASHRAE/IESNA90.1.
- "Flammable Vapor Ignition Resistant" (FVIR) Compliant Design
- 2 Inch "Environmentally-Friendly non-CFC foam insulation reduces standby heat loss
- Energy-saving external heat traps
- DynaClean™ diffuser dip tube reduces lime and sediment buildup
- Advanced PEX cross-linked polymer dip tube lasts longer than standard polymer dip tubes

- "Eco-Friendly" Green Choice® gas burner reduces NOx emissions by 33% compared to standard burners
- Piezo ignitor on FVIR-compliant models for easy, "no-match" pilot ignition
- CoreGard™ aluminum anode rod with stainless steel core provides added protection against tank corrosion
- CSA Certified and ASME Rated T&P relief valve
- Durable, Tamper-resistant brass drain valve
- 6-year warranty on tank and parts
- 8 and 10-year extended warranty kits available on all models

	MODEL	SEKIES	FIKSI HUUK	ENERGY	GALLUN	BIUINPUI	RECOVERT	DIIV	ILIVOIONO IN INC	ILL
	NUMBER		RATING GALLONS	FACTOR	CAPACITY	PER HOUR NATURAL	90°F RISE GALLONS	HEIGHT*	DIAMETER	DRAFT HOOD OUTLET
	GCVT-40	300/301	75	.59	40	50,000	51	61-3/4	20	4
HIGH	GCVT-50	100/101	90	.58	48	50,000	51	60-7/8	20	4
RECOVERY	GCVX-50	100/101	93	.58	50	65,000	67	63-7/8	22	4
	GCV-65	100/101	116	.57	65	65,000	67	65	24	4
	FCG-75**	300/301	N/A	N/A	74	75,100	81	61	26-1/2	4
	FCG-100**	300/301	N/A	N/A	98	75,100	81	68-1/2	27-3/4	4
HIGH	GVR-30	200/201	67	.62	30	35,500	36	61-1/2	18	3 or 4
EFFICIENCY	GVR-40	200/201	70	.62	40	40,000	41	61-3/4	20	3 or 4
EFFICIENCY	GVRL-40	200/201	67	.62	40	40,000	41	51-1/2	22	3 or 4
	GVR 50	200/201	88	.62	50	40,000	41	61	22	3 or 4

MODEL CERIES FIRST HOUR FAIRBOY CALLON BELLINDIE PECOVERY







\*Height to top of draft hood. \*\*Not equipped with FVIR. For 10-year tank warranty, change "G" to "X" in model number (XCVT-40). On 75-gallon and 100-gallon models, change "F" to "P" in model number (PCG-75).



#### **ProMax®**

- Intelligent control logic
- Self-Powered electronic gas valve
- Diagnostics
- "Flammable Vapor Ignition Resistant" (FVIR) Compliant Design
- DynaClean™ diffuser dip tube reduces lime and sediment buildup
- Advanced PEX cross-linked polymer dip tube lasts longer than standard polymer dip tubes
- Piezo ignitor on FVIR-compliant models for easy, "no-match" pilot ignition

- "Eco-Friendly" Green Choice® gas burner reduces NOx emissions by 33% compared to standard burners
- CoreGard™ aluminum anode rod with stainless steel core provides added protection against tank corrosion
- Durable, Tamper-resistant brass drain valve
- CSA Certified and ASME Rated T&P relief valve
- 6-year warranty on tank and parts
- 8 and 10-year extended warranty kits available on all models

MODEL	SERIES	FIRST HOUR	ENERGY	GALLON	BTU INPUT	RECOVERY	DIM	IENSIONS IN INCI	HES
NUMBER	NUMBER	RATING GALLONS	FACTOR	CAPACITY	PER HOUR NATURAL	90°F RISE GALLONS	HEIGHT*	DIAMETER	DRAFT HOOD OUTLET
GCV-30	300/301	67	.61	30	35,500	36	61-1/2	16	3 or 4
GCV-40	300/301	70	.59	40	40,000	41	61-3/4	18	3 or 4
GCV-50	300/301	88	.58	50	40,000	41	60-3/4	20	3 or 4
GCVL-30	300/301	60	.61	30	35,500	36	50	18	3 or 4
GCVL-40	300/301	70	.59	40	40,000	41	51-1/2	20	3 or 4
GCVL-50	100/101	80	.58	50	40,000	41	53-1/4	24	3 or 4



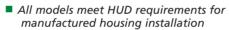




\*Height to top of draft hood.

For 10-year tank warranty, change "G" to "X" in model number (XCV-30).





- Available in standard-vent or direct-vent design
- Convertible gas control for natural gas or propane gas operation
- Side-mounted cold water inlet, top-mounted hot water outlet

SERIES

200

200

102

102

102

- Roof jack kits available for direct-vent models, with intake air and exhaust vents
- Atmospheric models are FVIR compliant

FIRST HOUR

RATING GALLONS

62

57

54

64

ENERGY

.61

59

.61

59

GALLON

30

40

30

40

50

BTU INPUT

PER HOUR NATURAL/PROPANE

35,500/32,000

35,500

30,000

32.000

38,000

- "Eco-Friendly" Green Choice® gas burner reduces NOx emissions by 33% compared to standard burners
- Aluminum anode rod helps protect against tank corrosion
- External heat traps
- CSA Certified and ASME Rated T&P relief valve
- "Environmentally-Friendly" non-CFC foam insulation reduces standby heat loss

HEIGHT\*

61-1/2

61-3/4

56

56-1/2

56-1/2

■ 6-year tank/2-year parts warranty

RECOVERY

90°F RISE GALLONS

36

41

31

33

		-	
		-	
		-	
		-	
0			
THE	0		
	10		
V	-		
1			
1		1. 5	
	-		
	-		

**FMV Shown** 



MODEL

FMV-30

FMV-40

FMD-30

FMD-40

STANDARD

ATMOSPHERIC VENT MODELS

> DIRECT VENT

**MODELS** 





\*Height to top of draft hood.

3 or 4

3 or 4

-

DIMENSIONS IN INCHES

DIAMETER

16

18

18

20

# **Specialty Vent**

**Specialty vent gas water heaters** are an alternative to standard metal vent water heaters. They provide venting flexibility in replacement applications and offer useful choices for location of gas water heaters in new homes. Specialty-vent benefits include:

Flexible Installation – Horizontal venting options allow tremendous flexibility for placement of the water heater in the home. A. O. Smith's ProMax® power vent and power direct vent models offer various venting options and use inexpensive PVC, CPVC or ABS pipe. See specification sheets for venting distances.

**Direct-venting for proper combustion** – Insufficient indoor ventilation can deprive a gas water heater of enough air for proper operation. The power direct vent and direct vent water heaters have "two-pipe" systems that vent to and draw air from outside the home, eliminating concerns about indoor ventilation.



#### **ProMax® Power Direct Vent**

- Two-pipe "closed combustion" system permits combined horizontal and vertical venting and air intake runs up to 45 feet (including one 90° elbow)
- Vents using PVC, CPVC or ABS pipe. Canadian installations require ULC S636 approved PVC or CPVC pipe for venting.
- Quiet modular blower, with 110V/120V electrical system (rating 3 amps or less), with 6-foot cord, standard 3-prong male connector
- Advanced Intelli-Vent™ gas control valve with silicon nitride hot surface ignitor
- "Eco-Friendly" Green Choice® gas burner reduces NOx emissions by 33% compared to standard burners

- FVIR Compliant Design and meets Phase III of the ANSI Z21.10.1 -CSA 4.1 Standards
- Heat trap nipples factory-installed (3/4" male connection)
- CoreGard™ aluminum anode rod with stainless steel core provides added protection against tank corrosion
- CSA Certified and ASME Rated T&P relief valve
- Durable, Tamper-resistant brass drain
- 6-year warranty on tank and parts
- 10-year extended "Stage II" warranty kits available on all models

MODEL NUMBER	FIRST HOUR	ENERGY	GALLON CAPACITY		RECOVERY 90°F RISE	DIN	IENSIONS IN INC	HES
NUMBER	RATING GALLONS	FACTOR	CAPACITY	NATURAL	GALLONS	HEIGHT*	DIAMETER	VENT CONN.
GPD-40	70	.60	40	40,000	41	57	21	3
GPD-50	87	.59	50	40.000	41	66	21	3
GPDX-50	105	.58	50	65,000	64	69-1/2	21	3
GPD-75	130	.58	75	70,000	72	71-1/2	26-1/4	3







\*Height to top of blower outlets.

Intelli-Vent™ is a registered trademark of Emerson Electric Company.



#### **ProMax® Power Vent**

- 40 and 50-gallon residential gas water heaters equipped with FVIR design
- Meets Phase II of the ANSI Z21.10.1 CSA 4.1 Standards for Flammable Vapor Ignition Resistance (FVIR)
- Vents using PVC, CPVC or ABS pipe. Canadian installations require ULC S636 approved PVC or CPVC pipe for venting
- Equipped with a nearly indestructible silicon nitride hot surface ignitor—no standing pilot
- Exclusive Power Vent blower specifically designed and manufactured by A. O. Smith
- Exclusive A. O. Smith CoreGard™ aluminum anode rod with stainless steel core protects tank against corrosion
- 6-year limited warranty on tank and parts
- 10-year extended warranty kits available on all models (excludes GPS-75)

MODEL NUMBER	FIRST HOUR ENERGY GALLON BTU INPUT RECOVERY RATING FACTOR CAPACITY PER HOUR 90°F RISE R		D	DIM	ENSIONS IN INCH	IES			
NOMBER	GALLONS	IACION	CAFACITI	NATURAL			HEIGHT*	DIAMETER	VENT OPT.
GPVH-40	69	.65	40	40,000	44	8	63	18-1/2	2, 3 or 4
GPVH-50	83	.65	50	40,000	44	8	65	20	2, 3 or 4
GPVR-40	70	.67	40	40,000	44	16	63	20-1/2	2, 3 or 4
GPVR-50	83	.67	50	40,000	44	16	65	22	2, 3 or 4
GPVT-40	80	.65	40	50,000	53	16	63	20-1/2	2, 3 or 4
GPVT-50	83	.65	50	50,000	53	16	65	22	2, 3 or 4
GPVX-50	114	.65	50	62,500	66	16	65	22	3 or 4
GPS-75*	N/A	N/A	74	80,000	86	12	66	25-1/2	3 or 4

Propane Inputs: GPVH-40, GPVH-50, GPVR-40, GPVR-50: 40,000 BTU, GPVT-40-50,000 BTU, GPVX-50: 55,000 BTU, GPS-75: 80,000 BTU

\* 74-gallon model is not FVIR construction

\*\* R8=1, R12=1-1/2, and R16=2, foam capacity









Models with .67 EF are ENERGY STAR® Qualified



#### **ProMax® Direct Vent**

- One-pipe/dual-channel system permits horizontal venting and air intake on all models up to 80" (inches) from outside wall
- No electrical power needed
- "Eco-Friendly" Green Choice® gas burner reduces NOx emissions by 33% compared to standard burners
- Heat trap nipples factory-installed (3/4" male connection)
- Piezo ignitor
- CoreGard™ magnesium anode rod with stainless steel core provides added protection against tank corrosion
- CSA Certified and ASME Rated T&P relief valve
- Durable, Tamper-resistant brass drain valve
- 6-year warranty on tank and parts

MODEL NUMBER				DIMENSIONS IN INCHES				
NOWIDER	GALLONS	IACION	CAFACITI	NATURAL	GALLONS	HEIGHT*	DIAMETER	VENT CONN.
GDV-40	73	.62	40	38,000	41	68	22-1/4	Co-Axial
GDV-50	87	.60	50	42,000	45	76	22-1/4	Co-Axial
GDVT-50	88	.59	50	50,000	55	76	22-1/4	Co-Axial
GDV-75	131	.57	75	55,000	60	76	26-1/4	Co-Axial







\*Recommended vent height to the center of the horizontal vent run.



All ProMax SL water heaters are equipped with side-mounted recirculating taps.

# **ProMax® Side Loop (SL)**For recirculating hot water loop systems

A. O. Smith ProMax SL gas water heaters are designed with side-mounted recirculating taps for installations with combination space heating/water heating applications (such as with air handlers) or any system requiring a recirculating hot water loop.

ProMax SL water heaters are available in Standard Vent, Direct Vent, Power Vent and Power Direct Vent models. All models include the following features:

- Tamper-resistant brass drain valve
- High-temperature DynaClean™ diffuser dip tube reduces lime and sediment buildup
- "Eco-Friendly" Green Choice® gas burner reduces NOx emissions by 33% compared to standard burners
- CSA Certified and ASME Rated T&P relief valve
- Optional circulating loop connection assemblies available
- 6-year warranty on tank and parts

## **Standard Vent Side Loop (SL)**

- Standard models (equipped with advanced DynaClean™ automatic sediment cleaning system)
- FVIR compliant on 40, 50 and 65-gallon models
- Dual anode rods for superior protection against corrosion
- Piezo ignitor on FVIR compliant models for easy "no-match" pilot ignition

MODEL			ENERGY	GALLON	BTU INPUT	RECOVERY	DIN	TENSIONS IN INC	HES
NUMBER	NUMBER	RATING GALLONS	FACTOR	CAPACITY	PER HOUR NATURAL	90°F RISE GALLONS	HEIGHT*	DIAMETER	DRAFT HOOD OUTLET
GCVH-40L	300/301	70	.59	40	40,000	41	61-3/4	18	3 or 4
GCVT-40L	300/301	75	.60	40	50,000	51	61-3/4	20	4
GCVT-50L	100/101	90	.58	48	50,000	51	60-7/8	20	4
GCVX-50L	100/101	93	.58	50	65,000	67	63-7/8	22	4
GCV-65L	100/101	116	.57	65	65,000	67	65	24	4
FCG-75L	300/301	N/A	N/A	74	75,100	81	61	26-1/2	4









## **ProMax® Direct Vent Side Loop (SL)**

- Dual-channel vent system draws combustion air from outside, vents to outside the home
- No electrical power required

MODEL NUMBER	FIRST HOUR			RECOVERY	DIMENSIONS IN INCHES			
NUIVIBER	RATING GALLONS	FACTOR	CAPACITY	NATURAL	GALLONS	HEIGHT*	DIAMETER	VENT CONN.
GDV-40L	73	.62	40	38,000	41	68	22-1/4	Co-Axial
GDVT-50L	88	.59	50	50,000	55	76	22-1/4	Co-Axial
GDV-75L	131	.57	75	55,000	60	76	26-1/4	Co-Axial









\*Recommended vent height to the center of the horizontal vent run.



## **ProMax® Power Vent Side Loop (SL)**

- 40 and 50-gallon residential gas water heaters are designed to meet Phase II of the ANSI Z21.10.1-CSA 4.1 Standards for Flammable Vapor Ignition Resistance (FVIR)
- Vents using PVC, CPVC or ABS pipe. Canadian installations require ULC S636 approved PVC or CPVC pipe for venting.
- Equipped with a nearly indestructible silicon nitride hot surface ignitor—no standing pilot
- Exclusive Power Vent blower specifically designed and manufactured by A. O. Smith
- Exclusive A. O. Smith CoreGard™ aluminum anode rod with stainless steel core protects tank against corrosion
- 6-year limited warranty on tank and parts

MODEL NUMBER	FIRST HOUR RATING	ENERGY	ENERGY GALLON BTU INPUT RECOVERY FACTOR CAPACITY PER HOUR 90°F RISE			DIMENSIONS IN INCHES				
NUIVIBER	GALLONS	FACTOR	CAPACITY	NATURAL	GALLONS	HEIGHT**	DIAMETER	VENT CONN.		
GPVT-40L	80	.65	40	50,000	53	63	20-1/2	2, 3 or 4		
GPVT-50L	83	.65	50	50,000	53	65	22	2, 3 or 4		
GPVX-50L	114	.65	50	62,500	65	65	22	3 or 4		
GPS-75L*	N/A	N/A	74	80,000	86	66	25-1/2	3 or 4		









## **ProMax® Power Direct Vent Side Loop (SL)**

- Closed-combustion two-pipe system draws combustion air from outside, vents to outside the home
- Vents using PVC, CPVC or ABS pipe. Canadian installations require ULC S636 approved PVC or CPVC pipe for venting.
- Quiet modular blower with 6-foot cord, standard 3-prong plug
- Advanced Intelli-Vent™ gas control valve with silicon nitride hot surface ignitor
- Dual anode rods on 40 and 50-gallon models
- Heat trap nipples standard on all models
- Equipped with FVIR Compliant Design to meet Phase III of the ANSI Z21.10.1 CSA 4.1 Standards

MODEL	FIRST HOUR			RECOVERY	DIN	IENSIONS IN INC	HES		
NUMBER	RATING GALLONS	FACTOR	CAPACITY	NATURAL	NATURAL	GALLONS	HEIGHT*	DIAMETER	VENT CONN.
GPD-40L	70	.60	40	40,000	30,000	41	57	21	3
GPDX-50L	105	.58	50	65,000	47,500	64	69-1/2	21	3
GPD-75L	130	.58	75	70,000	53,200	72	71-1/2	26-1/4	3







\*Height to top of blower outlets.

Intelli-Vent™ is a registered trademark of Emerson Electric Company.

## **Tankless Innovation**

#### A. O. Smith's complete line of tankless gas water heaters

Trust the innovation leader to give you more choices in tankless water heating. The comprehensive line of A. O. Smith tankless water heaters supplies endless hot water (when properly sized for your application) at preset temperatures. All residential models are ENERGY STAR® qualified and feature improved flow rates. Condensing models provide the highest energy efficiency, saving money in both residential and commercial applications. All commercial models feature HRS35 commercial-grade copper heat exchangers, providing extra protection against corrosion.

#### **Innovative Technology**

- Condensing models feature 316L stainless steel secondary heat exchanger, providing additional protection against corrosion
- Increased flow rates provide continuous hot water (up to14.5 GPM)
- Improved scale-reduction software
- Whole house water heating solution
- All models include internal freeze protection and multiple safety features
- Direct vent conversion kits available for indoor installations
- Applicable for residential hydronic heating applications

#### **Excellent Performance**

- Complete range of models from 140,000 to 380,000 BTU to cover every application
- Residential warranty: 12-year limited warranty on heat exchanger/5-year parts
- Commercial warranty: 5-year limited warranty on heat exchanger/5-year parts
- Complies with lead plumbing law

#### **Energy Efficiency**

- All residential models are ENERGY STAR® qualified
- Condensing models provide the highest energy efficiency with 0.91 EF (Energy Factor)
- Eligible for Federal Tax Credit visit www.hotwater.com for more information



Non-Condensing Models

MODEL NUMBER*	TYPE	BTU INPUT NATURAL/PROPANE		ENERGY FACTOR	HOT WATER OUTPUT (GPM)			DIMENSIONS IN INCHES		
NUMBER*	ER*	MINIMUM	MAXIMUM	(EF)	MAXIMUM	45°F RISE	70°F RISE	HEIGHT	WIDTH	DIAMETER
ATI-110-N	Indoor	19,500	140,000	0.82	6.6	5.1	3.3	20-1/2	13-3/4	6-3/4
ATI-310-N	Indoor	11,000	190,000	0.82	8.0	6.9	4.4	20-1/2	13-3/4	8-1/2
ATI-510-N**	Indoor	11,000	199,000	0.82	10.0	7.2	4.7	20-1/2	13-3/4	8-1/2
ATO-110-N	Outdoor	19,500	140,000	0.82	6.6	5.1	3.3	20-1/2	13-3/4	6-3/4
ATO-310-N	Outdoor	11,000	190,000	0.82	8.0	6.9	4.4	20-1/2	13-3/4	8-1/2
ATO-510-N**	Outdoor	11,000	199,000	0.82	10.0	7.2	4.7	20-1/2	13-3/4	8-1/2

\*\*Models can be installed in light duty commercial applications \*\*Models include remote control and Easy-Link up to 4 units

\*For Propane (LP), change the "N" to "P" in the model number when ordering: Example: ATI-510-P





continued on next page



MODEL TYPE		BTU INPUT NATURAL/PROPANE		ENERGY FACTOR	HOT WATER OUTPUT (GPM)			DIMENSIONS IN INCHES		
NUMBER*	2	MINIMUM	MAXIMUM	(EF)	MAXIMUM	45°F RISE	70°F RISE	HEIGHT	WIDTH	DIAMETER
ATI-520H-N	Indoor	13,000	199,000	0.91	9.0	8.1	5.2	25-3/5	18-1/2	12-2/5
ATO-520H-N	Outdoor	13,000	199,000	0.91	9.0	8.1	5.2	25-3/5	18-1/2	12-2/5

\*For Propane (LP), change the "N" to "P" in the model number when ordering: Example: ATI-520H-P





**Condensing Models** 



Heavy-Duty Commercial
Gas Models

MODEL	BTU INPUT NATURAL/PROPANE		THERMAL EFFICIENCY	HOT WATER OUTPUT (GPM)			DIMENSIONS IN INCHES		
NUMBER*	MINIMUM	MAXIMUM	NG/LP	MAXIMUM	45°F RISE	70°F RISE	HEIGHT	WIDTH	DIAMETER
ATIO-710-N	24,000	240,000	82%/84%	9.0	8.5	5.5	23-3/5	18-1/2	8-9/10
ATIO-710-AN**	24,000	240,000	82%/84%	9.0	8.5	5.5	23-3/5	18-1/2	8-9/10
ATIO-910-N	15,000	380,000	80%/82%	14.5	13.5	8.7	25-19/64	24-4/5	11-4/5
ATIO-910-AN**	15,000	380,000	80%/82%	14.5	13.5	8.7	25-19/64	24-4/5	11-4/5



#### MATCH THE UNIT TO YOUR NEEDS

Number of showers each A. O. Smith unit can handle, depending on ground water temperature

	Warmer Climates 70°F Incoming Groundwater Temperature	Cooler Climates 40°F Incoming Groundwater Temperature
	Capacity - Number of Shower Heads	
110	3 Showers	2 Showers
310	3 Showers	2 Showers
510	4 Showers	2 Showers
520	4 Showers	3 Showers
710	4 Showers	3 Showers
910	6 Showers	4 Showers

Assuming the outcoming temperature is 105°F - Assuming a standard showerhead of 2.5 GPM

#### **FLOW RATE GUIDE**

Temperature Rise vs. Gallons Per Minute

Temp Rise	110	310	510	520H	710	910
30	6.6	8.0	10.0	9.0	9.0	14.5
35	6.6	8.0	9.3	9.0	9.0	14.5
40	5.7	7.8	8.1	9.0	9.0	14.5
45	5.1	6.9	7.2	8.1	8.5	13.5
50	4.6	6.2	6.5	7.3	7.7	12.1
55	4.2	5.7	5.9	6.7	7.0	11.0
60	3.8	5.2	5.4	6.1	6.4	10.1
65	3.5	4.8	5.0	5.6	5.9	9.3
70	3.3	4.4	4.7	5.2	5.5	8.7
75	3.1	4.1	4.3	4.9	5.1	8.1
80	2.9	3.9	4.1	4.6	4.8	7.6
85	2.7	3.7	3.8	4.3	4.5	7.1

## **Residential Hybrid Electric**



## **Voltex® Hybrid Electric Heat Pump Water Heaters**

Voltex® Hybrid water heaters are the most versatile, energy-efficient option for the consumer who is looking to go green and save some green. Voltex can provide the same amount of hot water as a conventional electric water heater at less than half the cost.

- ENERGY STAR® Qualified
- Eligible for Federal Tax Credit (State and Local Utility Rebates May Apply as Well)
- Energy Saving Heat Pump Technology Can Reduce Operating Costs by More Than 50%
- Increased Storage Allows Heat Pump to Operate More Frequently, Boosting Savings
- Environmentally-Friendly R134a Refrigerant
- Multiple Operating Modes to Optimize Savings & Performance
- User-Friendly LCD Touch Pad Control with plain English text and intuitive status icons provides easy interaction
- Water Temperature Set Point Range 95°F to 150°F (35°C to 66°C), with Child Resistant Safety Lock
- Advanced Diagnostics convey error messages in plain English Stores Last Four Error Messages
- Maintenance Free Powered Anode protects the tank from corrosion in any water conditions
- Easy-to-Remove, Washable Air Filter
- Long Lasting Incoloy Backup Heating Elements
- 2 Inch "Environmentally-Friendly" Non-CFC Foam Insulation reduces standby heat loss
- 10-Year Limited Tank and Parts Warranty

MODEL NUMBER	GALLON CAPACITY				1ST HOUR RATING GALLON BY MODE				NO. OF ELEMENTS	STANDARD INPUT (KW)	HEIGHT (INCHES)	DIAMETER (INCHES)
		EFFICIENCY	HYBRID	ELECTRIC	EFFICIENCY	HYBRID	ELECTRIC			UPPER/LOWER	, , ,	(,
PHPT-60	60	2.40	2.33	.88	51	68	66	240	2	4500/2000	67-1/3	24-1/2
PHPT-80	80	2.30	2.33	.85	70	84	76	240	2	4500/2000	81-1/2	24-1/2

240 VAC Single phase power, 25 amp breaker







#### Conservationist®

The top-of-the-line Conservationist electric water heater is fully loaded with all A. O. Smith's leading innovations. For consumers looking for maximum energy savings and excellent output, the Conservationist is the model of choice.

- Highest Energy Factors make the Conservationist qualified for utility rebates
- Our most efficient electric models, for maximum savings on operating costs with 3 Inch "Environmentally-Friendly" Non-CFC foam insulation to reduce standby heat loss
- Factory-installed heat trap nipples (3/4" male connection) for installation ease and to reduce standby heat loss
- Blue Diamond® Glass Coating Provides superior corrosion resistance compared to industrystandard glass lining
- 4500W Phoenix™ low-watt density Incoloy steel upper and lower heating elements designed to operate more efficiently and last 2-3 times longer than standard copper elements
- Durable, Tamper-resistant brass drain valve
- CSA Certified and ASME rated T&P relief valve
- Extra warranty protection 10 years on the tank and parts

MODEL NUMBER	FIRST HOUR RATING	ENERGY FACTOR	GALLON CAPACITY	ELEMENT	WATTAGE	DIMENSION	S IN INCHES
NUMBER	GALLONS	FACTOR	CAPACITY	STD. 240V UPPER/LOWER	MAX. 240V UPPER/LOWER	HEIGHT	DIAMETER
TALL MODELS							
PXHT-40	56	.95	40	4500	5500	60-1/2	20
PXHT-52	60	.95	50	4500	5500	57	22-1/2
PXHT-66	72	.95	66	4500	5500	62	24
PXHT-80	81	.95	80	4500	5500	62	26
SHORT MODELS							
PXHS-40	52	.95	40	4500	5500	47	22-1/2
PXHS-50	62	.95	50	4500	5500	50	24

Water connections: 3/4" male NPT on all models.

Top-mounted T&P valve not available.







## **Residential Electric**



## **ProMax® Plus High Efficiency**

ProMax Plus High Efficiency is a great combination of value and savings, meeting energy efficiency requirements for most electric utility rebate programs.

- Meets energy efficiency requirements for most electric utility programs, ENERGY STAR® Home Program recommendations and meets the standby loss requirements of the U.S. Department of Energy and current edition of ASHRAE/IESNA 90.1
- 2-1/2 Inch "Environmentally-Friendly" Non-CFC foam insulation reduces standby heat loss
- Energy-saving external heat traps (3/4" male connection) installed
- DynaClean™ diffuser dip tube reduces lime and sediment buildup, maximizes tank life
- Durable, tamper-resistant brass drain valve
- CSA Certified and ASME rated T&P relief valve
- 6-year warranty on tank and parts, 10-year tank warranty available on all models
- 8-year and 10-year extended warranties available on 40 through 80-gallon models

MODEL NUMBER	FIRST HOUR RATING	ENERGY FACTOR	GALLON CAPACITY	ELEMENT	WATTAGE	DIMENSIONS IN INCHES		
NOWIDER	GALLONS	TACTOR	CAFACITI	STD. 240V UPPER/LOWER		HEIGHT	DIAMETER	
TALL MODELS								
ECRT-40	54	.93	40	4500	6000	60	19	
ECRT-52*	60	.93	50	4500	6000	56-1/2	21-1/2	
ECRT-66	76	.92	66	4500	6000	61	23	
ECRT-80*	87	.93	80	4500	6000	61-1/2	25	
SHORT MODELS								
ECRS-50	62	.93	50	4500	6000	49	23	

For 10-year tank warranty, change "E" to "P" in model number (PCRT40).

\*Models not available with top T&P.









#### **ProMax®**

A terrific value for homes that need an economical water heater that will perform exceptionally well for years.

- Tall, Short and Lowboy (top connect) models available
- Thick, "Environmentally-Friendly" Non-CFC foam insulation reduces standby heat loss
- DynaClean™ diffuser dip tube reduces lime and sediment buildup
- Durable, tamper-resistant brass drain valve
- CSA Certified and ASME rated T&P relief valve
- Factory-installed heat trap nipples (3/4" male connection)
- 6-year warranty on tank and parts,10-year tank warranty available on all models
- 8-year and 10-year extended warranty available on 30-through 120-gallon models

MODEL	SERIES	FIRST HOUR RATING	ENERGY	GALLON	ELEMENT	WATTAGE	DIMENSIONS IN INCHES	
NUMBER	SEKIES	GALLONS	FACTOR	CAPACITY	STD. 240V UPPER/LOWER	MAX. 240V UPPER/LOWER	HEIGHT	DIAMETER
TALL MODE	LS							
ECT-30	200	43	.93	30	4500	6000	46-1/2	18
ECT-40	200	52	.92	40	4500	6000	59-1/2	18
ECT-52	210	60	.91	50	4500	6000	54	20
ECT-55	210	67	.90	55	4500	6000	60-1/4	20
ECT-66	210	72	.88	66	4500	6000	60-1/4	20-1/2
ECT-80	210	81	.86	80	4500	6000	60	22-1/2
ECT-120	200	112	.81	119	4500	6000	64-1/4	28
SHORT MOI	DELS							
ECS-30	200	43	.93	30	4500	6000	36-1/2	20-1/2
ECS-40	200	52	.92	40	4500	6000	44	20-1/2
ECS-50	210	62	.90	50	4500	6000	48	21-1/2
LOWBOY M	ODELS							
ECL-30	200	41	.93	30	4500	6000	30	22
ECLN-40	200	48	.92	38	4500	6000	31-1/2	23
ECLB-40**	200	48	.93	38	4500	6000	32-1/2	24
ECL-50	210	55	.91	50	4500	6000	34	26-1/2

For 10-year tank warranty, change "E" to "P" in model number (PCT-40)
PCLN-40 and PCL-50 are not available with top T&P
All water connections are 3/4" NPT
\*\*Heater ships with supplied insulation blanket





## **Residential Electric**



Table Top



Lowboy/Compact



Point-of-Use

## **ProMax® Specialty Electric**

To make the most out of limited space or deliver small amounts of hot water for small-demand applications, A. O. Smith offers ProMax Specialty Electric options. 6-year tank and parts warranty on all models.

- Compact Designs—Feature side-mounted plumbing and electrical connections with factory-installed nipples as well as convenient plugged top plumbing connection for versatility. Available in 6 through 20-gallon capacity with a single heating element.
- Lowboy Side Connect—Compact design, with side-mounted plumbing and electrical connections, for installation under a counter or in other tight spaces. Single heating element.
- Point-of-Use—Designed for low-demand, point-of-use applications such as office lavatories or buildings with remote restrooms. 2 1/2-gallon capacity, equipped with single heating element and 110V/120V cord set with 3-prong plug. Includes integrated wall-mounted bracket for easy installation and top-plumbed for confined installations.

MODEL	FIRST HOUR	ENERGY	GALLON	ELEMENT	WATTAGE	RECOVERY	R	DIN	MENSIONS IN INCI	HES
NUMBER	RATING GALLONS	FACTOR	CAPACITY	STANDARD	MAXIMUM	90°F RISE	VALUE	HEIGHT	DIAMETER	DEPTH
TABLE TOP MOD	DELS			240V	240V					
ESTT-30	42	.89	27	4500	6000	21	12	36	21	25
ESTT-40	52	.88	40	4500	6000	21	12	36	24	25
COMPACT MOD	ELS			120V	240V					
EJC-6	N/A	N/A	6	1650	3000	8	8	15-1/4	14-1/4	10-3/4 <sup>†</sup>
EJC-10	N/A	N/A	10	1650	6000	8	8	18-1/4	16	12-1/4 <sup>†</sup>
EJCS-20	N/A	N/A	19	2500	6000	11	8	24-3/4	18	15-5/8 <sup>†</sup>
EJCT-20	N/A	N/A	19.9	2500	6000	11	8	31-5/8	16	25-3/4 <sup>†</sup>
LOWBOY SIDE-C	ONNECT MO	DELS		240V	240V					
ECJ-30	37	.93	30	4500	6000	21	16	30	22	22-3/4 <sup>†</sup>
ECJN-40	43	.92	38	4500	6000	21	12	31-1/2	23	25-5/8 <sup>†</sup>
POINT-OF-USE IV	IODELS			120V	120V					
EJC-2	N/A	N/A	2.5	1500	1500	7	8	13-3/4*	13-3/4	11



†Depth dimension is floor to T&P Valve and floor to hot water outlet.

Dimension from floor to cold water inlet on all lowboy side-connect models is 3-1/2".

Point-of-Use models have 1/2" inlet and outlet connections.

\* Height is to top of case. Add 2-3/4" to allow for T&P valve.



#### **Mobile Home Electric Models**

These electric water heaters are designed for modular housing applications. Available in 3 sizes to fit various applications; 30-gallon lowboy for limited height spaces, a 30-gallon tall model to fit narrow spaces and a 40-gallon regular model for unrestricted space when additional capacity is required.

- Dual Heating Elements Screw-in, direct immersion, 3500 watt, 240 volt heating elements for maximum efficiency
- 2 Inch "Environmentally-Friendly" Non-CFC Foam Insulation Reduces Standby heat loss
- CSA Certified and ASME Rated T&P Relief Valve Conveniently located on the side of the tank to facilitate piping to a drain or external to the building
- Side Water Connections For ease of installation in Mobile Home Applications
- Anode Rod Top-mounted, heavy-duty anode for added tank protection, extending the life of the tank
- Built-In Electric Junction Box Top-located, convenient junction box, ready for 1/2" or 3/4" conduit
- Thermostat/High Limit Control Combination control allows adjustment of water temperature while providing overheat protection
- Durable, Brass Tamper-Resistant Drain Valve
- Code Approvals Listed to UL 174. Meets HUD mobile home installation and BOCA Codes. Meets the standby loss requirements of the U. S. Department of Energy and current edition of ASHRAE/IESNA 90.1 and the Federal Energy Efficiency. Standards effective January 20, 2004, according to the National Appliance Energy Conservation Act (NAECA) of 1992. All models are certified at 300 PSI test pressure and 150 PSI working pressure.

MODEL NUMBER	SERIES	GALLON CAPACITY	GPH RECOVERY 90°F RISE	FIRST HOUR RATING	ENERGY FACTOR (EF)	ELEMENT WATTAGE UPPER/LOWER	JACKET DIAMETER (INCHES)	HEIGHT TO TOP OF HEATER (INCHES)	HEIGHT TO SIDE T&P (INCHES)
MHEW2-30L-035D	100	28	16.1	40	0.93	3500/3500	22	28-3/4	22-1/2
MHEW2-30H-035D	100	30	16.1	43	0.93	3500/3500	18	45	38-1/2
MHEW2-40R-035D	100	40	16.1	50	0.92	3500/3500	20	47-1/4	40-3/4

Dimensions and specifications subject to change without notice in accordance with our policy of continuous product improvement.

Dimensions on all charts shown in inches.





All models are wired for non-simultaneous element operation. 3/4" water connections. Available with side T&P only.

# **Pump & Expansion Tanks**



### **Pump Tanks**

- Multiple head construction adds structural strength and more capacity within the same diameters
- Interior epoxy coating is permanently bonded to the tank shell for ultimate protection on the water side of the tank
- Durable butyl diaphragm ensures long life
- Positive lock retention system controls compression in the diaphragm connection, eliminating air loss or water leaks in tank
- Electrostatically applied powder-coated exterior for maximum sunlight (UV) resistance with zinc phosphate undercoat for highest corrosion resistance
- Corrosion-resistant metal air valve
- Welded steel base
- 5-year limited warranty



MODEL NUMBER	VOL. (GALL.)	CONN NPT SIZE	OVERALL HEIGHT (IN.)	TO CENTER OF WATER INLET (IN.)	DIAMETER (IN.)	WEIGHT (LBS.)
PMI AND PM SEI	RIES (FREE-STAI	NDING)				
PMI-2	2.0	3/4 (M)	10-3/16	-	8-1/4	5
PMI-5	4.6	3/4 (M)	14-3/4	-	11	9
PMI-7	7.3	3/4 (M)	21-1/16	-	11	12
PMI-14	13.9	1 (M)	21-1/4	2	15-3/8	24
PM-14	13.9	1 (F)	24-3/4	2	15-3/8	24
PM-20	19.9	1 (F)	31-3/8	2	15-3/8	34
PM-26	26.9	1 (F)	39-9/16	2	15-3/8	40
PM-32	31.8	1 (F)	47-1/4	2	15-3/8	52
PM-45	45.2	1-1/4 (F)	36-9/16	2-1/2	22	65
PM-65	65.1	1-1/4 (F)	48-5/8	2-1/2	22	90
PM-85	84.9	1-1/4 (F)	60-11/16	2-1/2	22	114
PM-86	83.5	1-1/4 (F)	46	2-1/2	26	116
PM-119	115.9	1-1/4 (F)	61-5/16	2-1/2	26	161
SHORT MODELS						
PMH-7	7.3	3/4 (M)	12-7/8	6-3/4	11	12
PMH-14	13.9	1 (M)	18-3/8	8-3/4	15-3/8	24
PMH-20	19.9	1 (M)	18-3/8	8-3/4	15-3/8	34

NOTE: M-Male Connection F-Female Connection All models 38 PSI pre-charge



## **Expansion Tanks**

- Interior epoxy coating is permanently bonded to the tank shell for ultimate protection on the water side of the tank
- Durable butyl diaphragm ensures long life
- Positive lock retention system controls compression in the diaphragm connection, eliminating air loss or water leaks in tank
- Corrosion-resistant metal air valve
- 5-year limited warranty on potable expansion tanks
- 1-year limited warranty on hydronic expansion tanks





MODEL NUMBER	MAX (PSIG)	VOLUME		X. ACCEPTED VOLUME (GALS.)		CONN. NPT	OVER- ALL	DIA. (IN.)	WEIGHT (LBS.)
	WORKING PRESSURE	(GALS.)	20 PSI	40 PSI	60 PSI	SIZE	HEIGHT (IN.)		
PMECT-SERIES (F	OTABLE EXP	ANSION TAI	NKS - 5-	YEAR LII	MITED W	/ARRANTY	)		
PMC-2	150	1.96	1.53	1.27	1.03	3/4	10-3/16	8-1/4	5
PMC-5	150	4.55	3.75	3.05	2.19	3/4	14-3/4	11-3/8	9
PMC-10	150	9.25	7.8	6.55	5.25	3/4	15-3/4	15-3/8	20
TW-SERIES (POT	ABLE EXPANS	ION TANKS	- 1-YEA	R LIMIT	ED WAR	RANTY)			
TW-5	150	2.10	1.53	1.27	1.03	3/4	10-3/16	8-1/4	5
TW-12	150	4.40	3.75	3.05	2.19	3/4	14-3/4	11-3/8	9
PMET-SERIES (H'	DRONIC EXP	ANSION TA	NKS)						
PMET-2	100	1.96	1.53	N/A	N/A	1/2	10-3/16	9	5
PMET-5	100	4.55	3.75	N/A	N/A	1/2	14-3/4	11	9
PMET-7	100	7.3	4.6	N/A	N/A	1/2	21-1/16	11	12
PMET-14	100	14.6	10.5	N/A	N/A	1/2	21-5/8	15-3/8	22

All PMC models 38 PSI pre-charge All PMET models 12 PSI pre-charge



A. O. Smith Water Products Company
500 Tennessee Waltz Parkway • Ashland City, TN 37015
PH 800.527.1953 • www.hotwater.com

A. O. Smith reserves the right to make product changes or improvements at any time without notice.

Form No. AOSRB80000 REVISED MAY 2011 ©2011 A. O. Smith Corporation Printed in U.S.A.